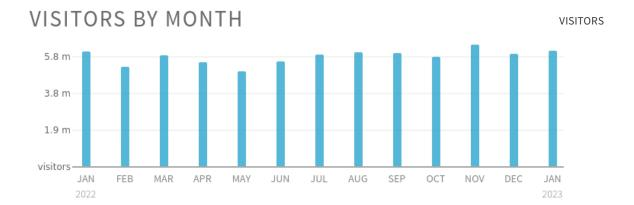


Audience Overview

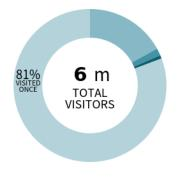
January 2023

This report shows Website traffic for All Pages. It doesn't include traffic from other channels.

VISITS VIEWS VISITORS 12.1 28.8 6.1 million **①** million million ^4% from previous period $^{\sim}11\%$ from previous period ^3% from previous period 1.9 4.7 VISITS PER VISITOR VIEWS PER VISITOR AVERAGE VISIT LENGTH AVERAGE LENGTH BETWEEN VISITS SING LE VISITS 4.9 million ^ 3% **1**min **59**sec **^** 3% **32.6**days **^** 42% VISITORS VISITED ONCE 31% 9%

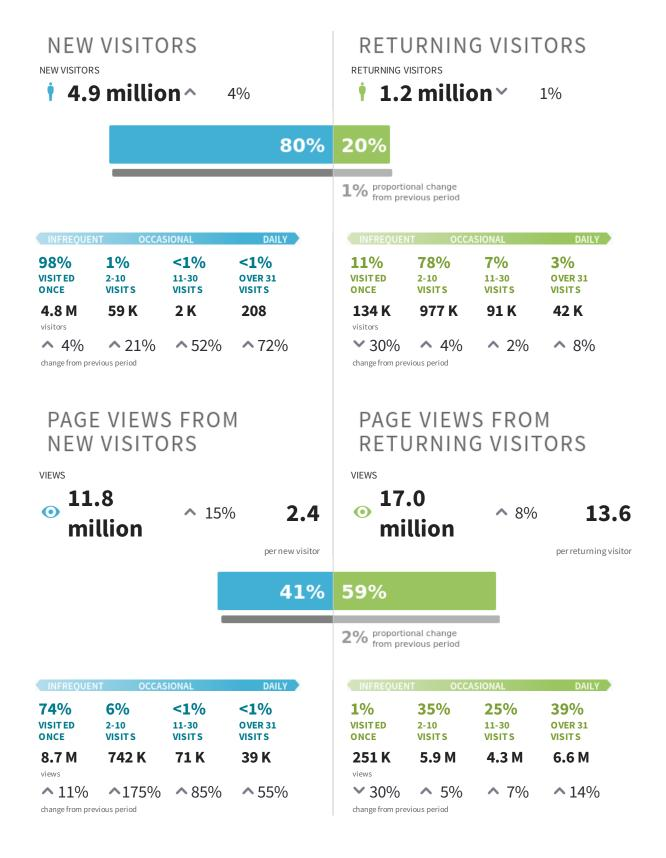


VISITOR LOYALTY



INFREQUENT	OCCASIONAL		DAILY
81%	17%	2%	1%
VISITED ONCE	2-10 VISITS	11-30 VISITS	OVER 31 VISITS
4.9 M visitors	1.0 M	93 K	43 K
visited your site once	visited your site between 2 and 10 times	visited 11-30 times	visited over 31 times
^ 3%	^ 4%	^ 3%	^ 8%

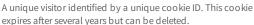
OF ALL VIEWS



DEFINITIONS



VISITOR





İ

NEW VISITOR

A unique visitor who visits your site during the reporting month but not in the month prior to the reporting month.



RETURNING VISITOR

A unique visitor who visits your site during the reporting month as well as the month prior to the reporting month.



VISIT

A period of activity by a visitor on your site, where the gap between actions is less than 30 minutes. Each visit is assigned a unique session_id and expires at midnight.

SINGLE VISIT

A unique visitor visiting your site once within a reporting month. E.g., a reader clicking through a multi-page post during a single session during the reporting month counts as a single visit.



Parse.ly is the world's leading content analytics platform. $\underline{\textit{Click}\,\textit{here}}\,\textit{to}\,\textit{see}\,\textit{your}\,\textit{site}'\textit{s}\,\textit{data}.$